# **TOW-Pro Series** Trailer Mount Boom Lifts

350

T350 T500J PRELIMINARY SPECIFICATIONS Only the world leader in aerial access equipment can offer you this much quality and performance at such an incredible value. With the rugged construction, advanced features and a proven boom design, you can be sure that the Tow-Pro<sup>™</sup> series boom lifts from JLG<sup>®</sup> will deliver the power to do more.

# MORE CONTROI

With a compact size, efficient proportional controls, automatic self-leveling, and exclusive accessories, the Tow-Pro Series was designed to handle an amazing variety of tasks and put more power under your control.

# MORE **rigidity**

Nothing boosts the confidence of workers on the job like the strength and reliability of a JLG boom. Our proven telescopic boom design provides a more rigid platform feel and has the strength to handle a variety of productivity enhancing accessories.

### <sup>MORE</sup> Speed

Easy to transport and easier to set up, the Tow-Pro Series helps make quick work of any job. With a standard combination hitch, up to 100 km/h (63 mph)\* rated towing speed, and hydraulic auto-leveling outriggers, the Tow-Pro can be on the job, set up, and working in no time at all.

\*May vary with country regulations

230 kg (500 lbs) platform capacity

Standard

air and water lines

to the platform 1

2 models (T350/T500J) with platform heights of 10.67 m (35 ft.) and 15.24 m (50 ft.)

0.76 m x 1.22 m (30 x 48 in.) standard aluminum platform

# **Ideal for:**

- residential construction
- gutter cleaning
- tree trimming
- pressure washing
- decorating
- lighting
- painting
- schools/universities
- museums
- car parks
- sign companies
- roofers
- Iandscapers
- shopping malls
- park services
- golf courses
- and more



## **Innovative controls**

Detachable platform controls provide faster and more efficient boom positioning with one-hand operation of all boom functions. Ground control buttons and switches feature high contrast graphics. Graphic symbols make the controls easier to identify and help reduce operator training time.

Easy to transport with a standard 50 mm ball hitch





Boom orientation helps protect basket during towing (basket stows over the hitch side)

Easier to set up with hydraulic auto-leveling outriggers



# **Special Features**


- 10.67 m (35 ft.) and 15.24 m (50 ft.) models
- Hydraulic auto-leveling outriggers for faster and easier set up
- Up to 100 km/h (65 mph)\* rated towing speed
- 24V DC electric or gas powered engine
- Platform controls with one-hand operation of boom functions
- Accessory mounting tray accommodates customer-provided generator, air compressor or pressure washer
- Standard air and water lines to the platform

\*May vary with country regulations

Articulating jib (model T500J) provides easier access to hard-to-reach areas

### **Productivity Enhancing Accessories**





Standard accessory mounting tray for optional generator, air compressor or pressure washer



Optional drive and outrigger set from the platform

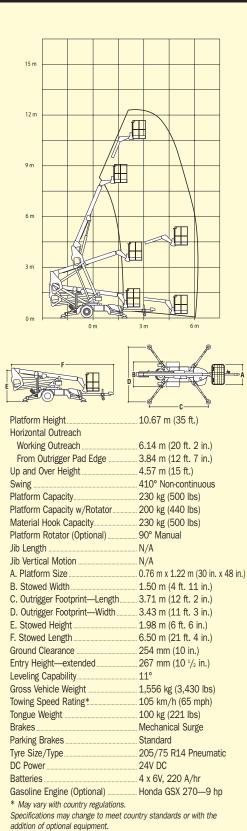


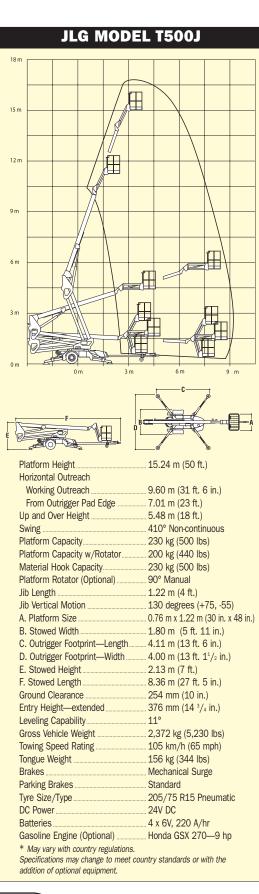
Optional bolt-on material handling hook



Optional non-marking outrigger pads

### JLG MODEL T350





### Standard Features

Telescopic Upper Boom, 1.22 m (4 ft.) Jib (T500J Only), 0.76 m x 1.22 m (30 in. x 48 in.) Side Entry Platform, Proportional Controls, AC Cable to the Platform, Auto-Leveling Hydraulic Outriggers, Motion Alarm, Tilt Alarm/Indicator Light, Hourmeter, 4 x 6V - 220 A/hr Batteries, Battery Condition Indicator, Parking Brake, 50 mm Ball Hitch.

### **Available Options Features**

Platform Rotator, Material Hook (230 kg [500 lbs] capacity), Platform Mounted Glass/Panel Tray, Non-Marking Outrigger Pads, Full-Size Spare Tyre, Flashing Amber Beacon.

#### The JLG "1&5" Warranty

JLG Industries, Inc. backs our products with our exclusive "1 & 5" Warranty. We provide coverage on all products for one (1) full year, and cover all specified major structural components for five (5) years. Due to continous product improvements, we reserve the right to make specification and/or equipment changes without prior notification.

This machine meets or exceeds applicable Regulations as originally manufactured for intended applications.



#### JLG Industries, Inc.

Kilmartin Place, Tannochside Park, Uddingston, G71 5PH, Scotland, United Kingdom Tel: +44 (0) 1698 811005 Fax: +44 (0) 1698 811055 e-mail address: europe@jlg.com

### www.jlg.com

